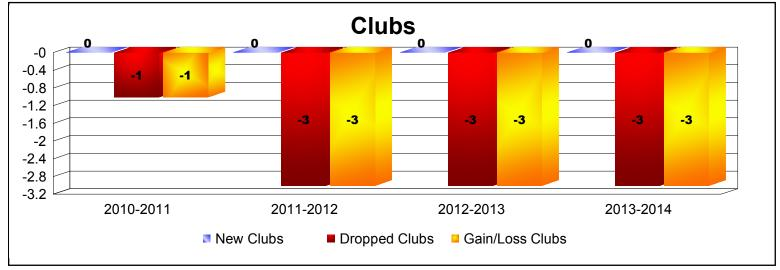
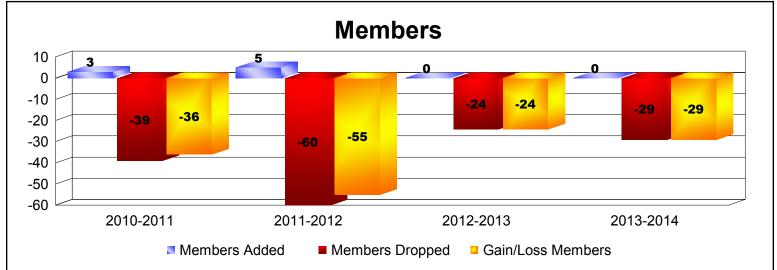
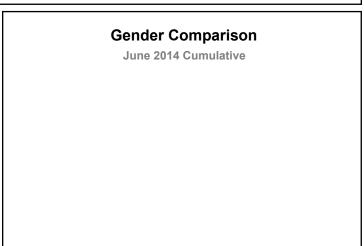
**Disbanded Districts**As of June 2014 Cumulative

| Year      | New<br>Clubs | Dropped<br>Clubs | Gain/<br>Loss<br>Clubs | New<br>Members | Charter<br>Members | Reinstate<br>Members | Transfer<br>Members | Total<br>Member<br>Added | Total<br>Members<br>Dropped | Gain/<br>Loss<br>Members |
|-----------|--------------|------------------|------------------------|----------------|--------------------|----------------------|---------------------|--------------------------|-----------------------------|--------------------------|
| 2010-2011 | 0            | -1               | -1                     | 3              | 0                  | 0                    | 0                   | 3                        | -39                         | -36                      |
| 2011-2012 | 0            | -3               | -3                     | 2              | 0                  | 1                    | 2                   | 5                        | -60                         | -55                      |
| 2012-2013 | 0            | -3               | -3                     | 0              | 0                  | 0                    | 0                   | 0                        | -24                         | -24                      |
| 2013-2014 | 0            | -3               | -3                     | 0              | 0                  | 0                    | 0                   | 0                        | -29                         | -29                      |
| Average   | 0            | -3               | -3                     | 1              | 0                  | 0                    | 1                   | 2                        | -38                         | -36                      |









MBR0065 Page 1 of 1 7/23/2015 9:10:44AM